Bloomberg Professional Services

Bloomberg Global Activism League Tables

BLOOMBERG TERMINAL

Bloomberg

FY 2023

Bloomberg

GLOBAL ACTIVISM ADVISORY RANKINGS

CONTENTS

- Global Activism Review
 Bloomberg Activism Model
 Financial Adviser League Tables
 Legal Adviser League Tables
 IR/PR League Tables
- **15. Proxy Solicitor League Tables**

The Bloomberg Global Activism League Tables publication is the definitive ranking of activism advisory firms. The tables represent the top financial, legal, IR/PR and proxy solicitor advisers in the global shareholder activism market.

Bloomberg Activism's latest league tables are available at BI ACTLEAG <GO> and are updated in real-time based on the information available at Bloomberg's activism product, BI ACT <GO>.

To subscribe to Bloomberg's semi-annual activism league table reports or to see back issues, visit LEAG <GO> on the Terminal -> Reports Tab -> Global Activism.

Due to the dynamic nature of the Professional Service product, league table rankings may vary between this release and data found on the Bloomberg Professional Service.

DATA SUBMISSIONS AND QUERIES

Adam Kommel / akommel3@bloomberg.net / +1-646-324-4861

General Activism queries may be submitted to activism@bloomberg.net

3

0

m

\mathbf{O} Review **Global Activism**

 \mathbf{m}

FY 2023 Global Activism Review

- 823 new activist campaigns were launched in 2023, versus 665 campaigns in 2022, a 24% increase, while the value of activist stakes was up 5%. Q4 2023 saw a record 244 campaigns, including 90 \$1b+ campaigns.
- In the United States, the number of campaigns increased 14% from 358 to 407 year-over-year, but the increase was • driven largely by campaigns at smaller companies and closed-end funds. \$1b+ campaigns in the United States were down 21% from 141 to 112.
- Activist campaigns at \$1b+ companies globally were up 7% from 241 to 257, while sub-\$1b campaigns increased 33%, from 424 to 566.
- Canada saw a resurgence in 2023, with campaigns almost tripling from 27 in 2022 to 77 in 2023. \$1b+ campaigns bounced from 8 to 33, led by multiple activists at Algonguin Power, Ritchie Bros and Gildan.

Oasis Management

Activity in Europe jumped 34%, from 86 new campaigns in 2022 to 115 in 2023.

250

200

150

100

50

0

193

102

Q3

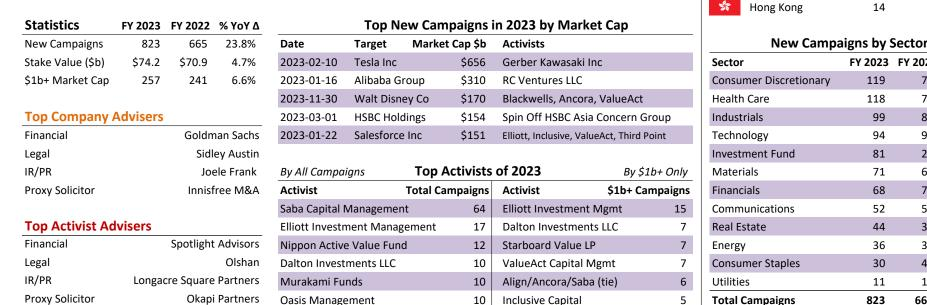
Q4

145

Q1

2018

Q2



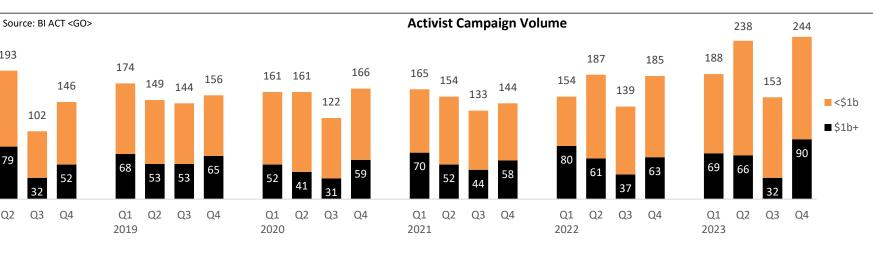


14

6

133%

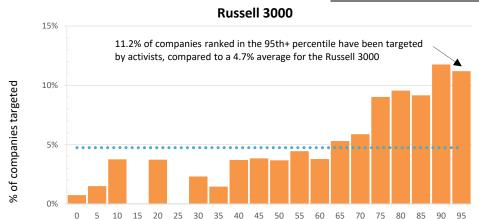
New Campaigns by Sector							
Sector	FY 2023	FY 2022	% ΥοΥ Δ				
Consumer Discretionary	119	78	53%				
Health Care	118	73	62%				
Industrials	99	83	19%				
Technology	94	94	0%				
Investment Fund	81	25	224%				
Materials	71	65	9%				
Financials	68	74	(8%)				
Communications	52	52	0%				
Real Estate	44	37	19%				
Energy	36	32	13%				
Consumer Staples	30	42	(29%)				
Utilities	11	10	10%				
Total Campaigns	823	665	23.8%				



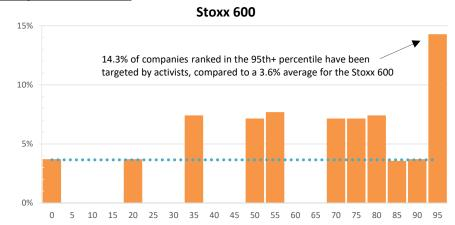
Activism Screening Model

Contact: activism@bloomberg.net

- The Bloomberg Activism Screening Model aims to identify which companies are most likely to face activist campaigns in the next 12 months. Based on previous results, we expect companies in the top percentile of an index to be targeted at a rate 4x higher than the average company in the index, and companies in the top 5% should be targeted at a rate 3x higher than the average. Below is an evaluation of how accurate the model was in 2023, based on January 1 rankings.
- In 2023, of the 27 companies in the top 1% of the Russell 3000 (excludes companies already subject to campaigns), 2 (11.1%) were targeted by activists, while 4.7% of all companies in the Russell 3000 were targeted, for a hit rate in the top 1% that was 2.4x higher than the Russell 3000 average. The 2 companies were Cardlytics (#1) and 8x8 (#6). In the top 5% of the Russell 3000 ranking, 11.2% of companies were targeted (see chart below).
- Of the 28 companies in the top 5% of the Stoxx Europe 600, 4 companies were targeted by activists (14.3%), compared to 3.6% of all Stoxx 600 companies, for a hit rate 3.9x higher than the Stoxx 600 average. The 4 companies were Millicom (#10), Vistry Group (#12), thyssenkrupp (#14) and Grifols (#17).
- Twelve of the 222 ranked companies in the S&P TSX Composite were targeted in 2023. Three were in the top 5%: Algonquin Power (#2), BlackBerry (#3), and Gildan (#8), a 25% hit rate, which was 4.6x higher than the 5.4% S&P TSX Composite base rate.



2023 Results: Activist Targets by Percentile Rank



2024 Rankings

	Russell 3000			Stoxx 600			S&P TSX Composite		
Rank	Ticker	Name	Mkt Cap (\$M)	Ticker	Name	Mkt Cap (€M)	Ticker	Name N	Nkt Cap (C\$M)
1	HE US	Hawaiian Elecric Industries	s 1,555	ZAL GR	Zalando SE	5,658	NVEI CN	Nuvei Corp	4,844
2	TWOU US	2U Inc	101	NOKIA FH	Nokia Oyj	17,132	GOOS CN	Canada Goose Holdings Ir	nc 1,568
3	EBS US	Emergent BioSolutions Inc	125	ELUXB SS	Electrolux AB	2,765	AP-U CN	Allied Properties Real Est	ate 2,568
4	MD US	Pediatrix Medical Group Ir	nc 781	LXS GR	LANXESS AG	2,450	FM CN	First Quantum Minerals L	td 7,526
5	CRNC US	Cerence Inc	809	ALO FP	Alstom SA	4,681	IMG CN	IAMGOLD Corp	1,607
6	NUS US	Nu Skin Enterprises Inc	960	FRE GR	Fresenius SE & Co KGaA	15,810	LB CN	Laurentian Bank of Canac	la 1,216
7	JRVR US	James River Group Holding	gs 348	ITV LN	ITV PLC	2,958	CCA CN	Cogeco Communications	Inc 2,648
8	SILK US	Silk Road Medical Inc	478	THULE SS	Thule Group AB	2,613	TCL/A CN	Transcontinental Inc	1,182
9	CPSI US	Computer Programs & System	ns 163	VOW3 GR	Volkswagen AG	58,007	AIF CN	Altus Group Ltd/Canada	1,933
10	NSTG US	NanoString Technologies I	nc 36	TUI LN	TUI AG	3,584	SSRM CN	SSR Mining Inc	2,899

To access current rankings, click Activism Screen under the Popular Screens sidebar at EQS <GO> (the default index is the Russell 3000).

Rankings in this document exclude companies currently subject to an activist campaign, as defined by an open campaign on BI ACT <GO>.

Methodology and white paper available at DOCS 2095724 <GO>. Subscribe to monthly alerts highlighting top-ranked companies at NSUB ACTIVISTEQ <GO>.

loomber

m

Financial Advisers

Summary

Contact: activism@bloomberg.net

Top Company Financial Advisers

Region	Top Adviser FY 2023	#	Stake \$b	Top Adviser 2022
Global	Goldman Sachs	49	\$26.6	Goldman Sachs
US	JP Morgan	27	\$8.5	Spotlight Advisors
Canada	Goldman Sachs	5	\$3.4	RBC Capital Markets
Europe	Goldman Sachs	14	\$16.8	Goldman Sachs
Asia Pacific	Goldman Sachs	5	\$1.0	Goldman Sachs
Global (\$1b+)	Goldman Sachs	35	\$26.0	Goldman Sachs

Global Financial Advisers - Company

		FY 2023		202	2
Adviser	# Engagements	Stake \$b	Rank	Rank	#
Goldman Sachs	49	\$26.6	1	1	52
JP Morgan	40	\$11.9	2	2	43
Morgan Stanley	30	\$13.8	3 🔺	5	21
BofA Securities	28	\$14.0	4 🔻	3	35
Spotlight Advisors	24	\$3.3	5 🔻	4	29
Lazard	15	\$5.4	6 🔺	7	12
Citi	15	\$2.5	7 🔺	9	11
Evercore Partners	12	\$4.5	8 🔻	6	13
PJT Partners	10	\$2.2	9 🔺	10	10
Barclays	9	\$0.8	10 🔺	19	3
Jefferies	9	\$0.1	11 🔺	18	4
Centerview Partners	8	\$3.4	12 🔻	8	11
Moelis & Co	8	\$0.7	13 🔺	17	5
BMO Capital Markets	6	\$0.6	14 🔺	44	1
Perella Weinberg Partners	6	\$0.4	15 🔺	20	3
UBS	5	\$0.6	16 🔻	12	7
Rothschild & Co	5	\$0.1	17 🔻	14	7
Stifel	5	\$0.1	18 🔺	32	2
RBC Capital Markets	4	\$1.2	19 🔻	13	7
Greenhill & Co	4	\$0.5	20 🔺	-	-
Raymond James & Associates	4	\$0.1	21 🔺	33	2
SquareWell Partners	3	\$3.9	22 🔺	-	-
Qatalyst Partners	3	\$1.3	23 🔻	11	8
Credit Suisse	3	\$1.0	24 🔻	15	6
Deutsche Bank	3	\$0.7	25 🔺	28	2
TD Securities	3	\$0.3	26 🔺	46	1
CIBC	3	\$0.2	27 🔺	53	1

Global Financial/Strategic Advisers - Activist

		FY 2023			2
Adviser	# Engagements	Stake \$b	Rank	Rank	#
Spotlight Advisors	15	\$2.4	1	1	12
SquareWell Partners	11	\$4.9	2 🔺	-	-
LDG Advisory	10	\$0.5	3	3	5
ZMH Advisors	4	\$0.2	4 🔻	2	8

Top New Activist-Side Engagements in 2023

Target	Activist	Activist Adviser
Walt Disney Co	Trian Fund Management	Spotlight Advisors
Seven & I Holdings	ValueAct Capital	SquareWell Partners
L3Harris Technoloigies	DE Shaw & Co	Spotlight Advisors
Telecom Italia SpA	Vivendi SA	SquareWell Partners
FleetCor Technologies	DE Shaw & Co	Spotlight Advisors

Top New Company-Side Engagements in 2023

Target	Activist	Company Adviser
Alibaba Group	RC Ventures LLC	Morgan Stanley
Walt Disney Co	(Multiple)	JP Morgan, Centerview
HSBC	Spin Off HSBC Asia Concern Group	Goldman Sachs
Salesforce Inc	(Multiple)	BofA, PJT Partners
Union Pacific Corp	Soroban Capital	Morgan Stanley

Engagements privately submitted to Bloomberg (not publicly sourced) are italicized

Top Company-Side Adviser by Sector

Sector	FY 2023 Top Adviser	2022 Top Adviser
Communications	Goldman Sachs	JP Morgan
Consumer Discretionary	Goldman Sachs	JP Morgan
Consumer Staples	Goldman Sachs	Goldman Sachs
Energy	Spotlight Advisors	Morgan Stanley
Financials	JP Morgan	JP Morgan
Health Care	Goldman Sachs	Goldman Sachs
Industrials	Morgan Stanley	Goldman Sachs
Materials	BofA Securities	BofA Securities
Real Estate	Morgan Stanley	BofA Securities
Technology	JP Morgan	Goldman Sachs
Utilities	Lazard	Goldman Sachs

*By # engagements. Ties are broken by value of activist stakes

Financial Advisers

Region, Country and Size

Company Side - By Region & Country

United States

onnea otacco						
	FY 2023				2022	
Adviser	# Engagements	Stake \$b	Rank	Rank	#	
JP Morgan	27	\$8.5	1 🔺	4	27	
Goldman Sachs	25	\$5.4	2	2	28	
Spotlight Advisors	23	\$3.3	3 🔻	1	29	
BofA Securities	20	\$6.9	4 🔻	3	28	
Morgan Stanley	18	\$8.5	5	5	13	
Evercore Partners	11	\$3.6	6	6	11	
Lazard	9	\$3.6	7 🔺	10	6	
PJT Partners	8	\$1.9	8	8	10	

Canada

		FY 2023			2022		
Adviser	# Engagements	Stake \$b	Rank	Rank	#		
Goldman Sachs	5	\$3.4	1 🔺	6	1		
Morgan Stanley	4	\$1.7	2	2	3		
BMO Capital Markets	4	\$0.3	3 🔺	8	1		
RBC Capital Markets	3	\$1.2	4 🔻	1	3		
Raymond James & Associates	3	\$0.1	5 🔺	-	-		

Europe

	FY 2023			202	2
Adviser	# Engagements		Rank	Rank	- #
Goldman Sachs	14	\$16.8	1	1	17
JP Morgan	12	\$3.0	2	2	11
Citi	8	\$1.0	3 🔺	4	6
BofA Securities	6	\$6.2	4 🔺	5	5
Lazard	6	\$1.9	5 🔻	3	6

Asia Pacific

		FY 2023			
Adviser	# Engagements	Stake \$b	Rank	Rank	#
Goldman Sachs	5	\$1.0	1	1	6
Morgan Stanley	3	\$1.8	2 🔺	5	2
UBS	3	\$0.4	3 🔻	2	4
Greenhill & Co	2	\$0.4	4 🔺	-	-
Gresham Partners	2	\$0.3	5 🔺	-	-

Company Side - By Size

\$1b+ Targets Only

	I	FY 2023			2
Adviser	# Engagements	Stake \$b	Rank	Rank	#
Goldman Sachs	35	\$26.0	1	1	40
Morgan Stanley	26	\$13.5	2 🔺	4	15
JP Morgan	26	\$11.3	3 🔻	2	32
BofA Securities	20	\$13.6	4 🔻	3	25
Lazard	12	\$5.3	5	5	11
Citi	11	\$2.4	6 🔺	7	10
Evercore Partners	8	\$4.4	7 🔺	9	8
Centerview Partners	7	\$3.4	8 🔻	6	10

<\$1b Targets Only

	I	FY 2023			2
Adviser	# Engagements	Stake \$b	Rank	Rank	#
Spotlight Advisors	18	\$0.7	1	1	23
JP Morgan	14	\$0.6	2 🔺	3	11
Goldman Sachs	14	\$0.6	3 🔻	2	12
Jefferies	9	\$0.1	4 🔺	9	3
BofA Securities	8	\$0.5	5 🔻	4	10

By \$ Value of Activist Stake

	FY 2023			2022	
Adviser	Stake \$b	#	Rank	Rank	\$b
Goldman Sachs	\$26.6	49	1	1	\$39.2
BofA Securities	\$14.0	28	2 🔺	3	\$18.7
Morgan Stanley	\$13.8	30	3 🔺	5	\$7.8
JP Morgan	\$11.9	40	4 🔻	2	\$25.1
Robey Warshaw	\$9.9	1	5 🔻	4	\$9.9

By Aggregate Market Cap

	FY	FY 2023			2022		
Adviser	Mkt Cap \$b	#	Rank	Rank	MC \$b		
Morgan Stanley	\$718	30	1 🔺	7	\$237		
Goldman Sachs	\$515	49	2 🔻	1	\$717		
BofA Securities	\$465	28	3 🔺	6	\$241		
Centerview Partners	\$384	8	4 🔻	3	\$362		
JP Morgan	\$310	40	5 🔻	2	\$494		

Legal Advisers

Summary

Top Company Legal Advisers

Region	Top Adviser FY 2023	#	Stake \$b	Top Adviser 2022
Global	Sidley Austin	48	\$7.3	Sidley Austin
US	Sidley Austin	48	\$7.3	Sidley Austin
Canada	Norton Rose	9	\$3.9	Norton Rose
Europe	Slaughter and May	6	\$5.0	Slaughter and May
Asia Pacific	Allens	3	\$0.4	Nishimura & Asahi
Global (\$1b+)	Wachtell Lipton	17	\$4.8	Sidley Austin

Global Legal Advisers - Company

	FY 2023				2
Adviser	# Engagements	Stake \$b	Rank	Rank	#
Sidley Austin	48	\$7.3	1	1	48
Vinson & Elkins	42	\$3.3	2	2	38
Latham & Watkins	31	\$6.9	3 🔺	4	23
Skadden Arps Slate Meagher & Flom	20	\$4.6	4 🔺	5	15
Wachtell Lipton Rosen & Katz	18	\$4.9	5 🔻	3	29
Kirkland & Ellis	17	\$1.8	6 🔺	7	14
Goodwin Procter	12	\$1.5	7 🔻	6	15
Cravath Swaine & Moore	11	\$5.2	8 🔺	12	6
Norton Rose Fulbright	10	\$3.9	9 🔺	10	9
Paul Hastings	9	\$0.9	10 🔺	21	4
Wilson Sonsini Goodrich & Rosati	9	\$0.5	11 🔻	8	13
Cooley	8	\$0.4	12 🔺	13	6
Paul Weiss Rifkind Wharton & Garriso	n 7	\$5.3	13 🔻	9	11
McCarthy Tetrault	7	\$1.1	14 🔺	57	1
Slaughter and May	6	\$5.0	15 🔺	16	5
Jones Day	6	\$1.2	16 🔺	35	2
Blake Cassels & Graydon	6	\$0.6	17 🔻	15	5
Goodmans	6	\$0.3	18 🔺	25	3
Sullivan & Cromwell	5	\$1.1	19 🔺	20	4
Ropes & Gray	5	\$0.2	20 🔺	68	1
Davis Polk & Wardwell	4	\$3.0	21 🔻	18	4
Freshfields Bruckhaus Deringer	4	\$0.6	22 🔻	19	4
Stikeman Elliott	4	\$0.5	23 🔺	29	2
Gibson Dunn & Crutcher	4	\$0.2	24 🔻	17	5
Weil Gotshal & Manges	4	\$0.2	25 🔺	-	-
Hogan Lovells	4	\$0.1	26 🔻	22	3
De Brauw Blackstone Westbroek	3	\$3.2	27 🔺	30	2

Top Activist Legal Advisers						
Region	Top Adviser FY 2023	#	Stake \$b	Top Adviser 2022		
Global	Olshan	139	\$15.6	Olshan		
US	Olshan	128	\$13.1	Olshan		
Canada	Olshan	9	\$2.4	Olshan		
Europe	Schulte Roth & Zabel	11	\$2.9	White & Case		
Asia Pacific	Iwaida Law Office	16	\$1.4	White & Case		
Global (\$1b+)	Olshan	52	\$14.1	Olshan		

Global Legal Advisers - Activist

A stituted to see 1. A shots

	FY 2023			202	2
Adviser	# Engagements	Stake \$b	Rank	Rank	#
Olshan	139	\$15.6	1	1	147
Schulte Roth & Zabel	73	\$12.3	2	2	48
Cadwalader Wickersham & Taft	17	\$6.2	3 🔺	5	12
White & Case	16	\$2.7	4	4	16
Iwaida Law Office	16	\$1.4	5 🔺	6	8
Wilson Sonsini Goodrich & Rosati	14	\$1.0	6 🔺	10	5
Hibiya-Nakata	14	\$0.5	7 🔺	13	4
Goodmans	9	\$0.7	8 🔺	26	2
Norton Rose Fulbright	8	\$0.3	9 🔺	16	3
Willkie Farr & Gallagher	7	\$1.3	10 🔻	7	8

Top New Activist-Side Engagements in 2023

Target	Activist	Activist Adviser
Walt Disney Co	Trian Fund Management	Schulte Roth & Zabel
Salesforce Inc	ValueAct Capital	Cadwalader Wickersham & Taft
Salesforce Inc	Elliott Investment Mgmt	Olshan
Union Pacific Corp	Soroban Capital	Cadwalader Wickersham & Taft
Starbucks Corp	SOC	Schulte Roth & Zabel

Top New Company-Side Engagements in 2023

Target	Activist	Company Adviser
Salesforce Inc	(Multiple)	Wachtell Lipton Rosen & Katz
Walt Disney Co	(Multiple)	Cravath Swaine & Moore
Glencore PLC	Bluebell	McCarthy Tetrault
Bayer AG	Bluebell, Artisan, Inclusive	Wachtell Lipton Rosen & Katz
Phillips 66	Elliott	Wachtell Lipton Rosen & Katz
		· · · · · · · · · · · · · · · · · · ·

Engagements privately submitted to Bloomberg (not publicly sourced) are italicized

United States

	FY 2023			202	2
Adviser	# Engagements	Stake \$b	Rank	Rank	#
Sidley Austin	48	\$7.3	1	1	47
Vinson & Elkins	39	\$2.9	2	2	37
Latham & Watkins	26	\$4.8	3 🔺	4	20
Skadden Arps Slate Meagher & Flom	18	\$2.1	4 🔺	5	14
Kirkland & Ellis	17	\$1.8	5 🔺	6	14
Wachtell Lipton Rosen & Katz	16	\$4.4	6 🔻	3	28
Cravath Swaine & Moore	11	\$5.2	7 🔺	12	5
Goodwin Procter	11	\$0.5	8	8	13

Canada

FY 2023			2022	
# Engagements	Stake \$b	Rank	Rank	#
9	\$3.9	1	1	6
6	\$1.1	2 🔺	11	1
6	\$0.3	3	3	3
5	\$0.3	4 🔺	5	2
4	\$0.5	5 🔻	4	2
	# Engagements 9 6 5	# Engagements Stake \$b 9 \$3.9 6 \$1.1 6 \$0.3 5 \$0.3	# Engagements Stake \$b Rank 9 \$3.9 1 6 \$1.1 2 ▲ 6 \$0.3 3 5 \$0.3 4 ▲	# Engagements Stake \$b Rank Rank 9 \$3.9 1 1 6 \$1.1 2 ▲ 11 6 \$0.3 3 3 5 \$0.3 4 ▲ 5

Europe

	FY 2023			2022	
Adviser	# Engagements	Stake \$b	Rank	Rank	#
Slaughter and May	6	\$5.0	1	1	5
Freshfields Bruckhaus Deringer	4	\$0.6	2	2	3
De Brauw Blackstone Westbroek	3	\$3.2	3 🔺	5	2
Latham & Watkins	3	\$0.4	4 🔻	3	3
Wachtell Lipton Rosen & Katz	2	\$0.5	5 🔺	-	-

Asia Pacific

	I	2022			
Adviser	# Engagements	Stake \$b	Rank	Rank	#
Allens	3	\$0.4	1 🔺	3	1
Latham & Watkins	2	\$1.6	2 🔺	-	-
Skadden Arps Slate Meagher & Flom	1	\$1.6	3 🔺	-	-
Herbert Smith Freehills	1	\$1.4	4 🔺	-	-
Uryu & Itoga	1	\$0.2	5 🔻	2	1

Activist Side

United States

	FY 2023			2022	
Adviser	# Engagements	Stake \$b	Rank	Rank	#
Olshan	128	\$13.1	1	1	136
Schulte Roth & Zabel	57	\$9.0	2	2	44
Cadwalader Wickersham & Taft	16	\$4.6	3 🔺	4	12
Wilson Sonsini Goodrich & Rosati	12	\$0.9	4 🔺	7	5
Willkie Farr & Gallagher	7	\$1.3	5	5	8
Kleinberg Kaplan Wolff & Cohen	6	\$0.1	6 🔺	8	4
Gibson Dunn & Crutcher	5	\$1.0	7 🔺	37	1
Akin Gump Strauss Hauer & Feld	5	\$0.7	8 🔻	3	17

Canada

	FY 2023			2022	
Adviser	# Engagements	Stake \$b	Rank	Rank	#
Olshan	9	\$2.4	1	1	6
Goodmans	8	\$0.6	2 🔺	6	2
Norton Rose Fulbright	7	\$0.3	3	3	3
Schulte Roth & Zabel	5	\$0.4	4 🔺	5	2
Davies Ward Phillips & Vineberg	4	\$1.6	5 🔻	2	3

Europe

	FY 2023			2022	
Adviser	# Engagements	Stake \$b	Rank	Rank	#
Schulte Roth & Zabel	11	\$2.9	1 🔺	3	2
White & Case	4	\$0.2	2 🔻	1	5
Sullivan & Cromwell	1	\$4.4	3 🔺	-	-
Allen & Overy	1	\$2.8	4 🔺	-	-
Latham & Watkins	1	\$2.8	4 🔺	-	-

Asia Pacific

		FY 2023			2022	
Adviser	# Engagements	Stake \$b	Rank	Rank	#	
Iwaida Law Office	16	\$1.4	1 🔺	2	8	
Hibiya-Nakata	14	\$0.5	2 🔺	4	4	
White & Case	9	\$2.5	3 🔻	1	9	
Atsumi & Sakai	7	\$0.2	4 🔺	-	-	
Keiwa Sogo Law Offices	3	\$0.0	5 🔺	16	1	

Sector, Aggregate Values

Company Side

Top Adviser by Sector

Sector	EV 2022 Top Advisor	2022 Top Advisor
Sector	FY 2023 Top Adviser	2022 Top Adviser
Communications	Cravath Swaine & Moore	Wachtell Lipton Rosen & Katz
Consumer Discretionary	Sidley Austin	Sidley Austin
Consumer Staples	Vinson & Elkins	Sidley Austin
Energy	Vinson & Elkins	Skadden
Financials	Sidley Austin	Vinson & Elkins
Health Care	Latham & Watkins	Vinson & Elkins
Industrials	Latham & Watkins	Wachtell Lipton Rosen & Katz
Investment Fund	Sidley Austin	Sidley Austin
Materials	Wachtell Lipton Rosen & Katz	Kirkland & Ellis
Real Estate	Sidley Austin	Vinson & Elkins
Technology	Vinson & Elkins	Sidley Austin
Utilities	Herbert Smith Freehills	Cravath Swaine & Moore
	*By # engagements. Tie	s are broken by value of activist stakes

*By # engagements. Ties are broken by value of activist stakes

By \$ Value of Activist Stake

	FY 2023			2022	
Adviser	Stake \$b	#	Rank	Rank	\$b
Sidley Austin	\$7.3	48	1 🔺	2	\$11.1
Latham & Watkins	\$6.9	31	2 🔺	11	\$2.5
Paul Weiss Rifkind Wharton & Garrison	\$5.3	7	3 🔺	10	\$2.7
Cravath Swaine & Moore	\$5.2	11	4 🔺	9	\$2.9
Slaughter and May	\$5.0	6	5 🔺	40	\$0.2
Wachtell Lipton Rosen & Katz	\$4.9	18	6 🔻	1	\$15.4
Skadden Arps Slate Meagher & Flom	\$4.6	20	7 🔻	3	\$7.5
Linklaters	\$4.5	2	8 🔺	36	\$0.2

By Aggregate Market Cap

	FY 2023			2022	
Adviser	Mkt Cap \$b	#	Rank	Rank	MC \$b
Wachtell Lipton Rosen & Katz	\$395	18	1	1	\$454
Cravath Swaine & Moore	\$264	11	2	2	\$307
Sidley Austin	\$146	48	3	3	\$274
Paul Weiss Rifkind Wharton & Garrison	\$135	7	4	4	\$259
Latham & Watkins	\$122	31	5 🔺	10	\$65
Skadden Arps Slate Meagher & Flom	\$82	20	6	6	\$191
Sullivan & Cromwell	\$75	5	7 🔺	26	\$13

Top Adviser by Sector	r	
Sector	FY 2023 Top Adviser	2022 Top Adviser
Communications	Olshan	Olshan
Consumer Discretionary	Olshan	Olshan
Consumer Staples	Olshan	Olshan
Energy	Olshan	Olshan
Financials	Olshan	Olshan
Health Care	Olshan	Olshan
Industrials	Olshan	Olshan
Investment Fund	Schulte Roth & Zabel	Schulte Roth & Zabel
Materials	Olshan	Olshan
Real Estate	Olshan	Olshan
Technology	Olshan	Olshan
Utilities	Olshan	Olshan
	*By # engager	ments. Ties are broken by value of activist stake

Activist Side

By \$ Value of Activist Stake

	FY 2023			2022	
Adviser	Stake \$b	#	Rank	Rank	\$b
Olshan	\$15.6	139	1	1	\$20.0
Schulte Roth & Zabel	\$12.3	73	2	2	\$10.5
Cadwalader Wickersham & Taft	\$6.2	17	3	3	\$5.5
Sullivan & Cromwell	\$4.7	3	4 🔺	7	\$2.8
Allen & Overy	\$2.8	1	5 🔺	-	\$0.0
Latham & Watkins	\$2.8	1	5 🔺	-	\$0.0
White & Case	\$2.7	16	7 🔻	4	\$4.2
Davies Ward Phillips & Vineberg	\$1.6	4	8 🔻	6	\$2.9

By Aggregate Market Cap

	FY	FY 2023)22
Adviser	Mkt Cap \$b	#	Rank	Rank	MC \$b
Schulte Roth & Zabel	\$1,805	73	1	1	\$1,546
Olshan	\$640	139	2	2	\$692
Cadwalader Wickersham & Taft	\$376	17	3 🔺	4	\$151
White & Case	\$59	16	4 🔺	6	\$75
Davies Ward Phillips & Vineberg	\$50	4	5	5	\$77
Sullivan & Cromwell	\$35	3	6 🔺	11	\$30
Wilson Sonsini Goodrich & Rosati	\$33	14	7 🔺	22	\$4

\$1b+ Targets Only

	I	FY 2023 2022		2	
Adviser	# Engagements	Stake \$b	Rank	Rank	#
Wachtell Lipton Rosen & Katz	17	\$4.8	1 🔺	2	21
Latham & Watkins	13	\$6.5	2 🔺	4	10
Sidley Austin	13	\$5.9	3 🔻	1	24
Skadden Arps Slate Meagher & Flom	9	\$4.3	4 🔻	3	11
Cravath Swaine & Moore	8	\$5.1	5 🔺	10	5
Vinson & Elkins	8	\$2.9	6 🔻	5	8
Paul Weiss Rifkind Wharton & Garriso	n 6	\$5.3	7 🔻	6	8
Kirkland & Ellis	6	\$1.1	8 🔻	7	7
Jones Day	4	\$1.2	9 🔺	46	1
Goodwin Procter	4	\$1.2	10 🔻	8	6

\$5b+ Targets Only

	FY 2023			202	2
Adviser	# Engagements	Stake \$b	Rank	Rank	#
Wachtell Lipton Rosen & Katz	11	\$3.7	1	1	15
Latham & Watkins	9	\$4.5	2 🔺	4	5
Sidley Austin	6	\$5.1	3 🔻	2	12
Paul Weiss Rifkind Wharton & Garriso	n 5	\$5.0	4 🔺	8	3
Cravath Swaine & Moore	4	\$4.3	5	5	4
Skadden Arps Slate Meagher & Flom	4	\$3.7	6 🔻	3	5
Vinson & Elkins	3	\$2.0	7 🔺	41	1

<\$1b Targets Only

	FY 2023			202	2
Adviser	# Engagements	Stake \$b	Rank	Rank	#
Sidley Austin	35	\$1.4	1 🔺	2	24
Vinson & Elkins	34	\$0.4	2 🔻	1	30
Latham & Watkins	18	\$0.3	3	3	13
Kirkland & Ellis	11	\$0.7	4 🔺	7	7
Skadden Arps Slate Meagher & Flom	11	\$0.4	5 🔺	9	4
Goodwin Procter	8	\$0.3	6 🔻	4	9
Paul Hastings	8	\$0.2	7 🔺	22	2
Wilson Sonsini Goodrich & Rosati	7	\$0.2	8 🔻	5	8
Norton Rose Fulbright	7	\$0.1	9 🔻	8	5
Cooley	6	\$0.1	10 🔺	15	3

\$1b+ Targets Only

	l	FY 2023			2
Adviser	# Engagements	Stake \$b	Rank	Rank	#
Olshan	52	\$14.1	1	1	68
Schulte Roth & Zabel	34	\$10.7	2	2	25
Cadwalader Wickersham & Taft	10	\$5.9	3	3	9
White & Case	7	\$2.4	4	4	8
Willkie Farr & Gallagher	6	\$1.2	5 🔺	7	4
Wilson Sonsini Goodrich & Rosati	6	\$0.9	6 🔺	25	1
Iwaida Law Office	5	\$1.0	7 🔻	6	6
Akin Gump Strauss Hauer & Feld	4	\$0.7	8 🔻	5	8
Seward & Kissel	3	\$1.3	9 🔺	31	1
Goodmans	3	\$0.5	10 🔺	-	-

Activist Side

\$5b+ Targets Only

	FY 2023 2022		FY 2023		
Adviser	# Engagements	Stake \$b	Rank	Rank	#
Olshan	23	\$10.7	1	1	25
Schulte Roth & Zabel	19	\$8.3	2	2	12
Cadwalader Wickersham & Taft	7	\$5.4	3	3	7
Willkie Farr & Gallagher	3	\$0.7	4 🔺	16	1
Wilson Sonsini Goodrich & Rosati	3	\$0.1	5 🔺	-	-
White & Case	2	\$1.7	6 🔻	4	3
Goodmans	2	\$0.5	7 🔺	-	-

<\$1b+ Targets Only

	I	FY 2023			2
Adviser	# Engagements	Stake \$b	Rank	Rank	#
Olshan	87	\$1.5	1	1	79
Schulte Roth & Zabel	39	\$1.6	2	2	23
Hibiya-Nakata	12	\$0.2	3 🔺	7	4
Iwaida Law Office	11	\$0.4	4 🔺	20	2
White & Case	9	\$0.4	5 🔻	4	8
Wilson Sonsini Goodrich & Rosati	8	\$0.1	6 🔺	11	4
Cadwalader Wickersham & Taft	7	\$0.4	7 🔺	12	3
Kleinberg Kaplan Wolff & Cohen	6	\$0.1	8 🔺	9	4
Goodmans	6	\$0.1	9 🔺	15	2
Atsumi & Sakai	5	\$0.1	10 🔺	-	-

IR/PR Advisers

Summary

FY 2023 **Global Activism Review**

Top Company IR/PR Advisers

	,,			
Region	Top Adviser FY 2023	#	Stake \$b	Top Adviser 2022
Global	Joele Frank	77	\$20.0	Joele Frank
US	Joele Frank	73	\$16.9	Joele Frank
Canada	Longview	9	\$2.1	Longview
Europe	Brunswick Group	8	\$14.5	Brunswick Group
Asia Pacific	Citadel Magnus Pty	3	\$0.0	Kekst CNC
Global (\$1b+)	Joele Frank	47	\$18.6	Joele Frank

Global IR/PR Advisers - Company

		FY 2023		202	22
Adviser	# Engagements	Stake \$b	Rank	Rank	#
Joele Frank Wilkinson Brimmer Katche	r 77	\$20.0	1	1	86
FGS Global	43	\$11.0	2	2	32
ICR	19	\$1.8	3 🔺	4	16
Brunswick Group	18	\$17.3	4 🔻	3	21
Longacre Square Partners	14	\$0.4	5	5	13
FTI Consulting	13	\$1.5	6 🔺	16	4
Gagnier Communications	13	\$1.4	7 🔺	8	10
Prosek Partners	11	\$1.8	8 🔺	11	7
Longview Communications & Public Af	fairs 9	\$2.1	9 🔺	12	6
Edelman Smithfield	8	\$4.8	10 🔻	6	12
H/Advisors Abernathy	8	\$2.3	11 🔻	7	11
MHP Communications	5	\$0.4	12 🔺	62	1
Gasthalter & Co	5	\$0.2	13 🔻	9	8
LifeSci Advisors	5	\$0.0	14 🔺	25	2
Kekst CNC	4	\$1.7	15	15	4
Gladstone Place Partners	4	\$1.4	16 🔻	10	7
Powerscourt	4	\$0.4	17 🔺	77	1
Gateway Investor Relations	4	\$0.2	18 🔻	13	5

Top New Company-Side Engagements in 2023

Target	Activist	Company IR/PR
Alibaba Group	RC Ventures	FGS Global
Salesforce Inc	(Multiple)	Joele Frank
Walt Disney Co	Trian Fund Management	Gladstone Place, FGS (SGA)
HSBC Holdings PLC	Spin Off HSBC Asia Concern Group	Brunswick Group
Union Pacific Corp	Soroban Capital	Joele Frank

Engagements privately submitted to Bloomberg (not publicly sourced) are italicized

Top Activist PR Advisers Top Adviser FY 2023 # Stake \$b Top Adviser 2022 Region Global 79 \$10.4 Longacre Square Longacre Square US Longacre Square Longacre Square \$9.5 65 Canada Longacre Square 6 \$0.4 Longacre Square Greenbrook 9 Europe \$0.5 Greenbrook \$0.5 Asia Pacific Ashton Consulting 3 Gagnier Global (\$1b+) Longacre Square 45 \$9.4 Longacre Square

Global IR/PR Advisers - Activist

	I	FY 2023			2
Adviser	# Engagements	Stake \$b	Rank	Rank	#
Longacre Square Partners	79	\$10.4	1	1	80
Gasthalter & Co	31	\$4.4	2	2	31
Gagnier Communications	16	\$2.4	3	3	16
Greenbrook Communications	15	\$4.4	4 🔺	5	11
Prosek Partners	13	\$2.7	5 🔻	4	13
ASC Advisors	8	\$7.5	6 🔺	8	5
Reevemark	7	\$3.6	7 🔻	6	7
H/Advisors Abernathy	5	\$0.9	8 🔺	10	3
Kekst CNC	4	\$0.8	9 🔻	7	7

Global IR/PR Advisers - Combined

		F	Y 2023		202	22
Adviser	Total	Comp.	Activist	Rank	Rank	Total
Longacre Square Partners	93	14	79	1	1	93
Joele Frank Wilkinson Brimmer Katche	80	77	3	2	2	86
FGS Global	45	43	2	3 🔺	4	34
Gasthalter & Co	36	5	31	4 🔻	3	39
Gagnier Communications	29	13	16	5	5	26

Top New Activist-Side Engagements in 2023

Target	Activist	Activist PR
Alphabet Inc	TCI Fund Management	ASC Advisors
Alibaba Group	RC Ventures	Longacre Square
Walt Disney Co	Trian, ValueAct (separately)	Greenbrook, Reevemark
Walt Disney Co	Ancora	Longacre Square
Walt Disney Co	Blackwell	Gagnier

Engagements privately submitted to Bloomberg (not publicly sourced) are italicized

Bloomberg

United States

onnea otateo				1	
	FY 2023			2022	
Adviser	# Engagements	Stake \$b	Rank	Rank	#
Joele Frank Wilkinson Brimmer Katche	er 73	\$16.9	1	1	82
FGS Global	37	\$9.3	2	2	25
ICR	16	\$1.5	3	3	16
Longacre Square Partners	13	\$0.4	4	4	13
Prosek Partners	11	\$1.8	5 🔺	10	7
Brunswick Group	10	\$2.8	6 🔺	7	9
H/Advisors Abernathy	7	\$2.1	7 🔻	5	11
FTI Consulting	7	\$0.9	8 🔺	38	1
Gagnier Communications	7	\$0.2	9 🔻	8	8
				•	

Canada

	FY 2023				
Adviser	# Engagements	Stake \$b	Rank	Rank	#
Longview Communications & Public At	fairs 9	\$2.1	1	1	6
Joele Frank Wilkinson Brimmer Katche	er 4	\$3.1	2 🔺	3	2
Gagnier Communications	4	\$0.4	3 🔺	5	1
ICR	3	\$0.3	4 🔺	-	-

Europe

	FY 2023			2022	2
Adviser	# Engagements	Stake \$b	Rank	Rank	#
Brunswick Group	8	\$14.5	1	1	10
FGS Global	6	\$1.7	2 🔺	3	3
FTI Consulting	6	\$0.5	3 🔺	5	2
MHP Communications	5	\$0.4	4 🔺	21	1
Powerscourt	4	\$0.4	5 🔺	24	1

Asia Pacific

	FY 2023			2022	
Adviser	# Engagements	Stake \$b	Rank	Rank	#
Citadel Magnus Pty	3	\$0.0	1 🔺	3	2
Gagnier Communications	2	\$0.8	2 🔺	7	1
Cato & Clive Partners	2	\$0.2	3 🔺	10	1
WE Communications	2	\$0.0	4 🔺	14	1
WeR1 Consultants Pte	2	\$0.0	5 🔺	23	1

United States				
		FY 2023		2022
Adviser	# Engagements	Stake \$b	Rank	Rank
Longacre Square Partners	65	\$9.5	1	1
Gasthalter & Co	25	\$3.2	2	2
Gagnier Communications	11	\$0.4	3	3
Prosek Partners	8	\$2.1	4	4
H/Advisors Abernathy	5	\$0.9	5 🔺	8

\$2.0

\$1.6

\$1.4

\$0.8

4

4

4

4

6 🔺

7 🔺

8 🔻

9 🔻

Activist Side

Canada

ASC Advisors

Reevemark

Kekst CNC

Greenbrook Communications

	FY 2023			2022	
Adviser # E	Ingagements	Stake \$b	Rank	Rank	#
Longacre Square Partners	6	\$0.4	1	1	2
Gagnier Communications	5	\$2.0	2 🔺	3	1
Gasthalter & Co	3	\$0.5	3 🔺	-	-
Longview Communications & Public Affai	rs 3	\$0.1	4 🔺	6	1

Europe

	FY 2023		2022		
Adviser	# Engagements	Stake \$b	Rank	Rank	#
Greenbrook Communications	9	\$0.5	1	1	10
Longacre Square Partners	6	\$0.4	2 🔺	3	3
Gasthalter & Co	3	\$0.7	3 🔺	9	1
ASC Advisors	2	\$5.5	4 🔺	15	1
Prosek Partners	2	\$0.2	5 🔻	2	3

Asia Pacific

	I	FY 2023			2022	
Adviser	# Engagements	Stake \$b	Rank	Rank	#	
Ashton Consulting	3	\$0.5	1 🔺	7	2	
Prosek Partners	3	\$0.4	2	2	3	
Greenbrook Communications	2	\$2.2	3 🔺	9	1	
Reevemark	2	\$2.2	3 🔺	4	2	
KRIK	2	\$0.2	5 🔺	14	1	

#

73

29

10

7

3

2

4

7

9

_

6

5

Sector and Aggregate Value

Company Side

Top Adviser by Sector

Sector	FY 2023 Top Adviser	2022 Top Adviser
Communications	FGS Global	Joele Frank
Consumer Discretionary	Joele Frank	Joele Frank
Consumer Staples	ICR	Joele Frank
Energy	Joele Frank	Joele Frank
Financials	FGS Global	FGS Global
Health Care	Joele Frank	Joele Frank
Industrials	Joele Frank	Joele Frank
Investment Fund	Prosek Partners	Prosek Partners
Materials	Joele Frank	Joele Frank
Real Estate	Joele Frank	Joele Frank
Technology	Joele Frank	Joele Frank
Utilities	Joele Frank	H/Advisors Abernathy
	*Du # ongogomont	. Ties are broken by value of estivist stakes

*By # engagements. Ties are broken by value of activist stakes

By \$ Value of Activist Stake

	FY	2023		20	22
Adviser	Stake \$b	#	Rank	Rank	\$b
Joele Frank Wilkinson Brimmer Katcher	\$20.0	77	1	1	\$23.6
Brunswick Group	\$17.3	18	2	2	\$17.5
FGS Global	\$11.0	43	3	3	\$13.8
Edelman Smithfield	\$4.8	8	4 🔺	5	\$4.7
H/Advisors Abernathy	\$2.3	8	5 🔺	7	\$3.3
Reevemark	\$2.2	2	6 🔺	39	\$0.0
Longview Communications & Public Affairs	\$2.1	9	7 🔻	6	\$3.7
ICR	\$1.8	19	8 🔺	10	\$1.3

By Aggregate Market Cap

	FY 2023			20)22
Adviser	Mkt Cap \$b	#	Rank	Rank	MC \$b
Joele Frank Wilkinson Brimmer Katcher	\$803	77	1	1	\$812
FGS Global	\$755	43	2 🔺	3	\$222
Brunswick Group	\$394	18	3 🔻	2	\$616
Gladstone Place Partners	\$209	4	4	4	\$183
Longview Communications & Public Affair	s \$77	9	5 🔺	6	\$115
H/Advisors Abernathy	\$65	8	6 🔺	8	\$65
Edelman Smithfield	\$57	8	7 🔺	10	\$56

Sector	FY 2023 Top Adviser	2022 Top Adviser
Communications	Longacre Square Partners	Longacre Square Partners
Consumer Discretionary	Longacre Square Partners	Longacre Square Partners
Consumer Staples	Longacre Square Partners	Longacre Square Partners
Energy	Longacre Square Partners	Kekst CNC
Financials	Greenbrook Communications	Longacre Square Partners
Health Care	Longacre Square Partners	Gasthalter & Co
Industrials	Longacre Square Partners	Longacre Square Partners
Investment Fund	Longacre Square Partners	Longacre Square Partners
Materials	Longacre Square Partners	Longacre Square Partners
Real Estate	Longacre Square Partners	Longacre Square Partners
Technology	Longacre Square Partners	Longacre Square Partners
Utilities	Longacre Square Partners	Domestique Consulting

Activist Side

By \$ Value of Activist Stake

	FY 2023			20	22
Adviser	Stake \$b	#	Rank	Rank	\$b
Longacre Square Partners	\$10.4	79	1	1	\$10.2
Citigate Dewe Rogerson	\$9.9	1	2 🔺	-	\$0.0
ASC Advisors	\$7.5	8	3 🔺	6	\$3.1
Gasthalter & Co	\$4.4	31	4	4	\$5.4
Greenbrook Communications	\$4.4	15	5	5	\$3.1
Reevemark	\$3.6	7	6 🔻	3	\$5.9
Prosek Partners	\$2.7	13	7 🔺	8	\$2.8
Gagnier Communications	\$2.4	16	8 🔻	2	\$6.0

By Aggregate Market Cap

FY	FY 2023			2022		
Mkt Cap \$b	#	Rank	Rank	MC \$b		
\$1,386	8	1 🔺	5	\$110		
\$1,029	79	2 🔻	1	\$488		
\$478	15	3 🔺	7	\$77		
\$437	7	4 🔻	2	\$354		
\$240	16	5 🔺	6	\$100		
\$124	1	6 🔺	-	\$0		
\$119	1	7 🔺	-	\$0		
	Mkt Cap \$b \$1,386 \$1,029 \$478 \$437 \$240 \$124	Mkt Cap \$b # \$1,386 8 \$1,029 79 \$478 15 \$437 7 \$240 16 \$124 1	Mkt Cap \$b # Rank \$1,386 8 1 ▲ \$1,386 79 2 ▼ \$1,029 79 2 ▼ \$478 15 3 ▲ \$437 7 4 ▼ \$240 16 5 ▲ \$124 1 6 ▲	Mkt Cap \$b # Rank Rank \$1,386 8 1 ▲ 5 \$1,029 79 2 ▼ 1 \$478 15 3 ▲ 7 \$437 7 4 ▼ 2 \$240 16 5 ▲ 6 \$124 1 6 ▲ -		

Bloomberg

IR/PR Advisers

2022

Company Side

\$1b+ Targets Only

	FY 2023			202	2
Adviser	# Engagements	Stake \$b	Rank	Rank	#
Joele Frank Wilkinson Brimmer Katche	r 47	\$18.6	1	1	64
FGS Global	30	\$10.5	2	2	23
Brunswick Group	13	\$17.0	3	3	17
Edelman Smithfield	8	\$4.8	4	4	10
ICR	7	\$1.1	5	5	7
H/Advisors Abernathy	6	\$2.2	6	6	6
FTI Consulting	6	\$1.1	7 🔺	12	2
Prosek Partners	6	\$1.0	8 🔺	10	3
Gagnier Communications	5	\$1.2	9 🔺	13	2
Gladstone Place Partners	4	\$1.4	10 🔻	8	4

\$5b+ Targets Only

	FY 2023			2022	
Adviser	# Engagements	Stake \$b	Rank	Rank	#
Joele Frank Wilkinson Brimmer Katche	er 26	\$15.5	1	1	31
FGS Global	16	\$6.5	2	2	12
Brunswick Group	8	\$14.1	3	3	11
Edelman Smithfield	4	\$3.9	4 🔺	6	3
H/Advisors Abernathy	3	\$1.7	5 🔻	4	4
Gladstone Place Partners	3	\$1.4	6 🔺	8	2
ICR	3	\$0.5	7 🔺	13	1

<\$1b Targets Only

		202	2		
Adviser	# Engagements	Stake \$b	Rank	Rank	#
Joele Frank Wilkinson Brimmer Katche	r 30	\$1.5	1	1	22
Longacre Square Partners	14	\$0.4	2	2	12
FGS Global	13	\$0.5	3 🔺	4	9
ICR	12	\$0.7	4 🔻	3	9
Gagnier Communications	8	\$0.2	5	5	8
FTI Consulting	7	\$0.3	6 🔺	16	2
Longview Communications & Public Af	fairs 6	\$0.3	7 🔺	13	3
Prosek Partners	5	\$0.8	8 🔺	11	4
Brunswick Group	5	\$0.3	9 🔺	10	4
LifeSci Advisors	5	\$0.0	10 🔺	21	2

Activist Side

\$1b+ Targets Only Adviser # Engag

Adviser	# Engagements	Stake \$b	Rank	Rank	#
Longacre Square Partners	45	\$9.4	1	1	43
Gasthalter & Co	20	\$3.9	2	2	14
Greenbrook Communications	10	\$4.2	3 🔺	6	7
Prosek Partners	7	\$2.5	4	4	9
Gagnier Communications	7	\$2.2	5 🔻	3	9
ASC Advisors	6	\$7.5	6 🔺	7	5
Reevemark	6	\$3.6	7 🔻	5	7
ICR	2	\$1.0	8 🔺	-	-
H/Advisors Abernathy	2	\$0.8	9 🔺	11	2
Kekst CNC	2	\$0.7	10 🔻	8	3

FY 2023

\$5b+ Targets Only

		FY 2023			2022	
Adviser	# Engagements	Stake \$b	Rank	Rank	#	
Longacre Square Partners	26	\$7.8	1	1	19	
Greenbrook Communications	8	\$4.1	2 🔺	7	4	
Gasthalter & Co	8	\$1.8	3 🔺	5	5	
Reevemark	6	\$3.6	4 🔻	2	6	
Prosek Partners	6	\$2.3	5 🔻	4	6	
ASC Advisors	5	\$7.5	6	6	4	
Gagnier Communications	4	\$2.0	7 🔻	3	6	

<\$1b Targets Only

		FY 2023			
Adviser	# Engagements	Stake \$b	Rank	Rank	#
Longacre Square Partners	34	\$1.0	1	1	37
Gasthalter & Co	11	\$0.5	2	2	17
Gagnier Communications	9	\$0.2	3	3	7
Prosek Partners	6	\$0.3	4 🔺	5	4
Greenbrook Communications	5	\$0.1	5 🔺	6	4
Equity Group	4	\$0.0	6 🔺	7	4
H/Advisors Abernathy	3	\$0.1	7 🔺	19	1
FTI Consulting	2	\$0.2	8 🔺	9	1
Kekst CNC	2	\$0.1	9 🔻	4	4
Buchanan Communications	2	\$0.1	10 🔺	-	-

Proxy Solicitors

Summary

Top Company Proxy Solicitors

Region	Top Adviser FY 2023	#	Stake \$b	Top Adviser 2022
Global	Innisfree M&A	55	\$13.4	Innisfree M&A
US	Innisfree M&A	53	\$11.7	Innisfree M&A
Canada	Kingsdale Advisors	16	\$0.9	Kingsdale Advisors
Europe	Georgeson	20	\$13.8	Georgeson
Asia Pacific	Morrow Sodali	18	\$2.9	Morrow Sodali
Global (\$1b+)	Innisfree M&A	38	\$12.6	Innisfree M&A

Global Proxy Solicitors - Company

		FY 2023			2
Adviser	# Engagements	Stake \$b	Rank	Rank	#
Innisfree M&A	55	\$13.4	1	1	58
Morrow Sodali	52	\$8.8	2	2	46
Georgeson	44	\$18.0	3	3	41
MacKenzie Partners	26	\$5.9	4	4	29
Kingsdale Advisors	22	\$1.3	5 🔺	7	15
DF King	21	\$12.7	6 🔻	5	26
Okapi Partners	15	\$1.2	7 🔻	6	22
Alliance Advisors	13	\$0.2	8 🔺	9	8
S&P Global	9	\$2.5	9 🔻	8	12
Laurel Hill Advisory Group	9	\$0.8	10 🔺	11	2
Carson Proxy Advisors	3	\$0.0	11 🔺	13	1

Top New Company-Side Engagements in 2023

Target	Activist	Company Solicitor
Walt Disney Co	Trian and others	Innisfree M&A
Salesforce Inc	(Multiple)	DF King
HSBC Holdings	Spin Off HSBC Asia	DF King, Georgeson

Engagements privately submitted to Bloomberg (not publicly sourced) are italicized

Proxy Solicitors in Top 5 Largest Advanced-Stage Proxy Fights in 2023

Top Activist Proxy Solicitors							
Top Adviser FY 2023	#	Stake \$b	Top Adviser 2022				
Okapi Partners	27	\$6.6	Okapi Partners				
Okapi Partners	23	\$4.2	Okapi Partners				
Carson Proxy Advisors	8	\$0.2	Carson Proxy				
Georgeson	4	\$1.0	Georgeson				
Georgeson	12	\$0.6	Morrow Sodali				
Okapi Partners	15	\$6.3	Okapi Partners				
	Top Adviser FY 2023 Okapi Partners Okapi Partners Carson Proxy Advisors Georgeson Georgeson	Top Adviser FY 2023#Okapi Partners27Okapi Partners23Carson Proxy Advisors8Georgeson4Georgeson12	Top Adviser FY 2023#Stake \$bOkapi Partners27\$6.6Okapi Partners23\$4.2Carson Proxy Advisors8\$0.2Georgeson4\$1.0Georgeson12\$0.6				

Global Proxy Solicitors - Activist

	I	FY 2023		202	2
Adviser	# Engagements	Stake \$b	Rank	Rank	#
Okapi Partners	27	\$6.6	1	1	30
Investorcom	19	\$0.5	2 🔺	4	16
Georgeson	18	\$2.0	3 🔺	8	5
Morrow Sodali	16	\$1.4	4 🔻	3	16
Saratoga Proxy Consulting	15	\$0.7	5 🔻	2	24
Innisfree M&A	10	\$3.0	6	6	11
DF King	8	\$1.2	7 🔻	5	14
Carson Proxy Advisors	8	\$0.2	8 🔺	10	5
Alliance Advisors	4	\$0.2	9 🔺	13	2

Global Proxy Solicitors - Combined

		FY 2023			2022	2
Adviser	Total	Comp.	Activist	Rank	Rank	#
Morrow Sodali	68	52	16	1 🔺	2	62
Innisfree M&A	65	55	10	2 🔻	1	69
Georgeson	62	44	18	3 🔺	4	46
Okapi Partners	42	15	27	4 🔻	3	52
DF King	29	21	8	5	5	40

Target	Activist	Mkt Cap \$b	Goal	Company Solicitor	Activist Solicitor	Outcome	
Walt Disney Co	Trian Fund Management	\$167	Board Representation	Innisfree M&A	Okapi Partners	Withdrawn	
Illumina Inc	Icahn Enterprises LP	\$31	Board Representation	Innisfree M&A	HKL & Co LLC	Split	
Masimo Corp	Politan Capital Mgmt	\$8	Board Representation	Innisfree M&A	DF King	Activist Win	
Ritchie Bros Auctioneers	Luxor Capital Group	\$6	Oppose Merger	MacKenzie, Laurel Hill	Okapi, Shorecrest	Management Win	
Exelixis Inc	Farallon Capital	\$6	Board Representation	Innisfree M&A	MacKenzie Partners	Activist Win	

Activist definitive proxy statement filed. Market cap as of campaign announcement date

Bloomberg

United States

Company Side

United States

onica states					
	I	FY 2023			2
Adviser	# Engagements	Stake \$b	Rank	Rank	#
Innisfree M&A	53	\$11.7	1	1	57
Morrow Sodali	28	\$2.5	2	2	31
MacKenzie Partners	24	\$4.9	3	3	28
DF King	17	\$1.4	4	4	22
Okapi Partners	14	\$1.0	5	5	22
Georgeson	11	\$0.9	6	6	10
Alliance Advisors	10	\$0.1	7	7	8
Kingsdale Advisors	6	\$0.3	8	8	7
Laurel Hill Advisory Group	1	\$0.2	9 🔺	-	-

Canada

		FY 2023			
Adviser	# Engagements	Stake \$b	Rank	Rank	#
Kingsdale Advisors	16	\$0.9	1	1	8
Laurel Hill Advisory Group	8	\$0.7	2 🔺	4	2
Carson Proxy Advisors	3	\$0.0	3 🔺	6	1
MacKenzie Partners	2	\$1.0	4 🔺	5	1
Morrow Sodali	2	\$0.0	5 🔻	2	3

Europe

•					
	FY 2023			2022	2
Adviser	# Engagements	Stake \$b	Rank	Rank	#
Georgeson	20	\$13.8	1	1	21
S&P Global	7	\$2.3	2	2	11
DF King	4	\$11.3	3 🔺	4	2
Morrow Sodali	3	\$3.3	4 🔻	3	2
Innisfree M&A	1	\$0.0	5 🔺	6	1

Asia Pacific

		FY 2023			2
Adviser	# Engagements	Stake \$b	Rank	Rank	#
Morrow Sodali	18	\$2.9	1	1	10
Georgeson	13	\$3.3	2	2	9
Alliance Advisors	3	\$0.1	3 🔺	-	-
S&P Global	2	\$0.2	4 🔻	3	1

		•		-	
Λ	Cti	1 1	ICT.	S	
	LLI		IJL.	J	de
				-	

FY 2023 2022 # Engagements Stake \$b Rank Adviser # Rank 27 23 1 1 **Okapi Partners** \$4.2 19 \$0.5 2 3 16 Investorcom Saratoga Proxy Consulting 14 \$0.7 3 🔻 2 23 DF King 7 \$1.1 4 4 11 9 Innisfree M&A 7 \$0.9 5 5 Morrow Sodali 5 7 6 \$0.6 6 🔺 3 7 🔺 3 8 **MacKenzie Partners** \$0.6 2 Alliance Advisors 3 \$0.2 8 🔺 10 6 HKL & Co 2 \$0.5 9 🔻 6

Canada

	I	FY 2023			
Adviser	# Engagements	Stake \$b	Rank	Rank	#
Carson Proxy Advisors	8	\$0.2	1	1	5
Morrow Sodali	3	\$0.4	2 🔺	3	3
Kingsdale Advisors	3	\$0.0	3 🔻	2	3
Okapi Partners	2	\$1.8	4 🔺	5	1
Laurel Hill Advisory Group	2	\$1.6	5 🔻	4	2

Europe

		FY 2023			
Adviser	# Engagements	Stake \$b	Rank	Rank	#
Georgeson	4	\$1.0	1	1	2
Morrow Sodali	3	\$0.0	2 🔺	4	1
Okapi Partners	2	\$0.6	3 🔻	2	1
Innisfree M&A	1	\$0.3	4 🔻	3	1
DF King	1	\$0.2	5 🔺	-	-

Asia Pacific

			2022	
	FY 2023	FY 2023		
Adviser	# Engagements Stake \$b	Rank	Rank	#
Georgeson	12 \$0.6	1 🔺	3	3
Morrow Sodali	5 \$0.4	2 🔻	1	5
Innisfree M&A	2 \$1.8	3 🔺	6	1
S&P Global	2 \$1.7	4	4	1

Top Adviser by Sector

Sector	FY 2023 Top Adviser	2022 Top Adviser
Communications	Georgeson	DF King
Consumer Discretionary	Innisfree M&A	Innisfree M&A
Consumer Staples	Morrow Sodali	Georgeson
Energy	Morrow Sodali	Georgeson
Financials	Morrow Sodali	Morrow Sodali
Health Care	Innisfree M&A	Morrow Sodali
Industrials	Morrow Sodali	Innisfree M&A
Investment Fund	Georgeson	DF King
Materials	Georgeson	Georgeson
Real Estate	Morrow Sodali	MacKenzie Partners
Technology	Georgeson	Innisfree M&A
Utilities	Morrow Sodali	Morrow Sodali

*By # engagements. Ties are broken by value of activist stakes

\$1b+ Targets Only

	FY 2023			2022	2
Adviser	# Engagements	Stake \$b	Rank	Rank	#
Innisfree M&A	38	\$12.6	1	1	36
Morrow Sodali	23	\$8.1	2 🔺	5	12
Georgeson	19	\$16.7	3 🔻	2	25
MacKenzie Partners	14	\$5.6	4	4	15
DF King	7	\$12.2	5 🔻	3	15
S&P Global	7	\$2.4	6	6	10

By \$ Value of Activist Stake

	FY 2023			2022	
Adviser	Stake \$b	#	Rank	Rank	\$b
Georgeson	\$18.0	44	1 🔺	2	\$12.7
Innisfree M&A	\$13.4	55	2 🔺	3	\$11.6
DF King	\$12.7	21	3 🔺	4	\$11.0

By Aggregate Market Cap

	FY	2023		20	22
Adviser	Mkt Cap \$b	#	Rank	Rank	MC \$b
Innisfree M&A	\$626	55	1 🔺	3	\$484
Georgeson	\$486	44	2	2	\$614
DF King	\$424	21	3 🔻	1	\$634

Sector	FY 2023 Top Adviser	2022 Top Adviser
Communications	Okapi Partners	Okapi Partners
Consumer Discretionary	Okapi Partners	Saratoga Proxy Consulting
Consumer Staples	S&P Global	Innisfree M&A
Energy	Investorcom	Investorcom
Financials	Georgeson	Saratoga Proxy Consulting
Health Care	DF King	Okapi Partners
Industrials	Innisfree M&A	DF King
Investment Fund	Investorcom	Investorcom
Materials	Morrow Sodali	Okapi Partners
Real Estate	Morrow Sodali	Saratoga Proxy Consulting
Technology	Okapi Partners	Okapi Partners
Utilities	Okapi Partners	DF King

Activist Side

\$1b+ Targets Only

	I	FY 2023		2022	2
Adviser	# Engagements	Stake \$b	Rank	Rank	#
Okapi Partners	15	\$6.3	1	1	18
Georgeson	14	\$1.8	2 🔺	6	4
Morrow Sodali	5	\$1.2	3 🔺	4	6
Innisfree M&A	4	\$2.3	4 🔺	5	6
DF King	4	\$1.2	5 🔻	3	10
Saratoga Proxy Consulting	4	\$0.5	6 🔻	2	11

By \$ Value of Activist Stake

	FY 2	FY 2023			22
Adviser	Stake \$b	#	Rank	Rank	\$b
Okapi Partners	\$6.6	27	1	1	\$11.1
Innisfree M&A	\$3.0	10	2 🔺	8	\$2.0
Georgeson	\$2.0	18	3 🔻	2	\$7.8

By Aggregate Market Cap

	FY	FY 2023)22
Adviser	Mkt Cap \$b	#	Rank	Rank	MC \$b
Okapi Partners	\$666	27	1	1	\$289
Alliance Advisors	\$157	4	2 🔺	14	\$0
Georgeson	\$99	18	3 🔺	6	\$64

\mathbf{m} N Global Activism Review

Bloomberg League Criteria

Eligible Advisers:

- All financial advisers, legal advisers, investor relations/public relations advisers and proxy solicitors that advise the company or activist on activism or major M&A-related matters during the course of an activist campaign.

- Advisers to a target company (or to board/special committee) receive company-side credit.

- Advisers to a member of the activist receive activist-side credit.

- Advisers to third parties do not receive credit, such as legal advisers to financial advisers and advisers to acquirers in deals where a target shareholder opposes the merger.

League Table Credit:

- An engagement will be given league table credit for a given year as long as the campaign was active within that year. Activity is defined as one or more of the following events occurring in that year:

- Campaign began.
- New activist objectives disclosed.
- Contested meeting started, ended or pending.
- Other major event occurs (i.e. settlement, lawsuit, activist letter).
- Activist public statement during hostilities.

- Only one engagement per target company per year will be counted for league table ranking purposes.

- For closed-end funds, only one engagement per ultimate parent will be counted.

- Engagements privately submitted to Bloomberg are eligible for league table credit and are available for review on BI ACTLEAG <GO>.

General Database Criteria Included Campaigns:

- Shareholder is publicly seeking to make changes at a company without company cooperation.

- Known activist gets board seat or takes large stake at a company without disclosing public activist intentions.

- Credible news reports of above situations.

- Hedge fund or known activist files 13D after purchasing shares on the open market.

- Unsolicited bids by financial acquirers with toehold stakes.
- Japanese Significant Shareholder Filings/Mass Holding Reports
- where "Holding Purpose" field discloses activist intentions.

- Japanese shareholder proposals regarding value maximization, submitted by investment funds or other major shareholders.

Not Included:

- Proposals by small/ESG shareholders.
- Stakes disclosed in 13F or 13G filing without accompanying activist intentions.
- Campaigns where investor owns debt, not equity.
- Short-selling campaigns.

For More Information

- BI ACT <GO> Comprehensive data on global activist campaigns.
- BI ACTLEAG <GO> Customizable activism league tables.
- LEAG <GO> -> Reports Tab -> Global Activism Subscribe to semiannual activism league tables report and see back issues.

Bloomberg L.P. reserves the right of final decision concerning league eligibility and requires adequate documentation for the same. Bloomberg L.P. and its suppliers believe the information herein was obtained from reliable sources, but they do not guarantee its accuracy. Neither the information nor the opinion expressed constitutes a solicitation of the purchase or sale of securities or commodities. Due to the dynamic nature of the Professional Service product, League Table rankings may vary between the quarterly/year-end publications and data found on the Bloomberg Professional Service

About the Bloomberg Terminal.

Since 1981, business and financial professionals have depended on the Bloomberg Terminal[®] for the real-time data, news and analytics they need to make the decisions that matter. The Terminal provides information on every asset class - from fixed income to equities, foreign exchange to commodities, derivatives to mortgages - all seamlessly integrated with on-demand multimedia content, extensive electronic-trading capabilities and a superior communications network.



Take the next step.

For additional information, press the <HELP> key twice on the Bloomberg Terminal[®].

Hong Kong +86 10 6649 7500 +852 2977 6000

Beijing

Dubai

Frankfurt

London

+49 69 9204 1210

Mumbai +971 4 364 1000 +91 22 6120 3600

> New York +1 212 318 2000

+44 20 7330 7500 +55 11 2395 9000

São Paulo

Shanghai +86 21 6104 3000

Singapore +65 6212 1000

Sydney +61 2 9777 8600

Tokyo +81 3 4565 8900